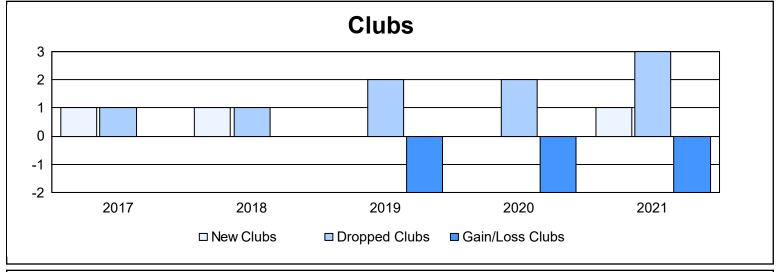
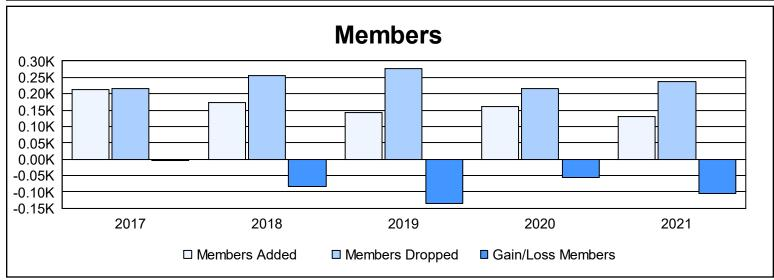
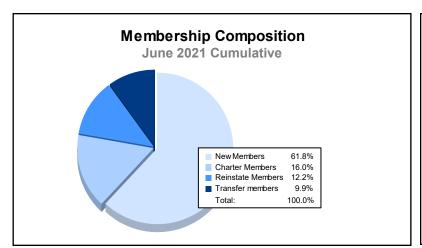
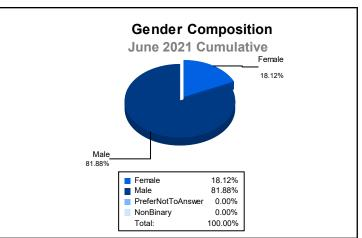
District 103 N As of June 2021 Cumulative

Year	New Clubs	Dropped Clubs	Gain/ Loss Clubs	New Members	Charter Members	Reinstate Members	Transfer Members	Total Member Added	Total Members Dropped	Gain/ Loss Members
2016-2017	1	1	0	166	29	4	13	212	216	-4
2017-2018	1	1	0	121	21	6	25	173	255	-82
2018-2019	0	2	-2	119	0	6	17	142	277	-135
2019-2020	0	2	-2	122	0	10	30	162	217	-55
2020-2021	1	3	-2	81	21	16	13	131	236	-105
Average	1	2	-1	122	14	8	20	164	240	-76









MBR0065 Page 2 of 2 8/17/2021 9:40:16AM